

Tel: 1-800-722-8197 1-631-595-2217 Fax: 1-631-667-5484 EMAIL: sales@challelec.com WEB: www.challengeelectronics.com ISO 9001/14001:2015 Certified

INDICATORS • SPEAKERS • SOUND TRANSDUCERS • ENCLOSURES • MICROPHONES • BATTERY ACCESSORIES

CT10E-04S273-1

Former P/N: CEET105C032-15-27MHR

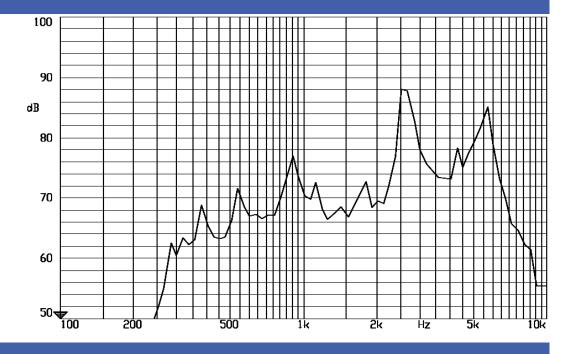
Rev. 1-2019 RoHS3 & REACH Electromagnetic Sound Transducers





Operating Characteristics

	Rated Voltage	3.0 Vo-p
	Operating Voltage	2.0 to 4.0 Vo-p
	Coil Resistance	$15 \pm 3 \Omega$
	Max Current at V Rated	100 mA
ACO	USTIC	
ACO	USTIC Min SPL at V Rated	85 dB
ACO		85 dB 10 cm



3.2

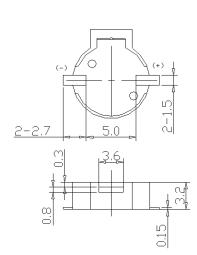
Physical Characteristics

MATERIAL			
Hc	ousing	Plastic, LCP Vectra E130i	
Dia	aphragm	Ni Alloy Disc N50	
So Pa	lder d	Tin Plated Brass	

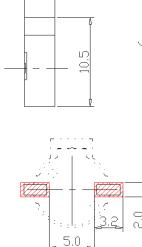
TEMPERATURE RANGES

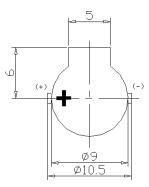
Operating	-30 to +70 °C
Storage	-40 to +85 °C





Unless otherwise specified,tolerance: ±0.5(unit:mm)





SMD REFLOW PATTERN

Revision	Description	Ву	Date
0-2016	Initial Specification Sheet	WS	2016-04-19
1-2019	Migrate to new format	JL	2019-06-21

Warranty: For a period of one (1) year from date of shipping under normal operations conditions This warranty does not apply to products damaged through misuse, abuse, improper installation, alteration, rework, or attempt to repair.

The information contained herein is believed to be correct, but no guarantee or warranty, express or implied, with respect to accuracy, completeness or results is extended and no liability is assumed. Challenge Electronics reserves the right to make changes in any specification, data or material contained herein. ©2019 Challenge Electronics, Inc. 20190826155216